Molteni & C

ANTON — VINCENT VAN DUYSEN 2017

1-3



A bed that perfectly expresses Vincent Van Duysen's design philosophy, where essentiality and carefully chosen materials achieve a perfect synthesis. Delicate but clean lines for a harmonious aesthetic balance, the result of reducing anything superfluous. Carefully studied details with delicate but clear lines transmit an impact of fascinating charm and evoke strong suggestions of a decisive, contemporary furnishing scheme; the seams delicately outline the proportions.

DATASHEET

REGISTERED DESIGN

IV.2017

Dimensions in millimeters and inches. The right to discontinue and make changes is reserved. This information is based on the latest product information available at the time of printing.

ANTON-VINCENT VAN DUYSEN

FINISHES

COVERS

fabric - leather, completely removable.

FEET AND BASE FINISH

pewter colour - copper

WOODEN TOP BANCH APA03 FINISHES

eucalyptus - grey oak - graphite oak

Available in fire-resistant version (TB117 and BS5852) for a 10% surcharge.

Molteni & C

2-3

TECHNICAL INFORMATION

HEADBOARD

Structure in veneer with foam rubber padding in varying densities. Velour cover.

BED SURROUND

Structure in solid and multi-layer wood with moulded polyurethane padding and velour cover.

FEET

Painted steel with floor slides in non-slip plastic.

REMOVABLE OUTER COVERS

(See attached card, specific for each cover).

MATTRESS-BASE SPACER

Plastic.

BENCH STRUCTURE

In steel with feet in non-slip plastic.

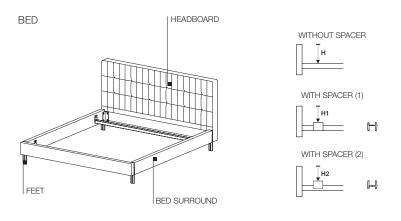
Chipboard panel covered with wood veneer in Eucalyptus (Eucalyptus globulus) or Oak (Quercus) painted in Molteni range colours.

BENCH SEAT

Structure in plywood with shaped polyurethane padding and and velour cover.

REMOVABLE OUTER COVERS

(See attached card, specific for each cover).

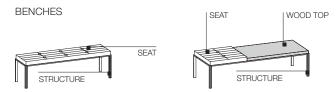




Mattress-base height adjustment

without spacer H 105 with spacer (1) H1 85

with spacer (2) H2 65



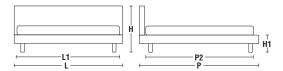
DATASHEET

REGISTERED DESIGN

IV.2017

ANTON — VINCENT VAN DUYSEN 2017

DIMENSIONS





Height **1050** 41 3/8"

H1

Bed base

height **320** 12 5/8"

Molteni & C

3-

L	P
Width	Length
1745 68 3/4" 1845 72 5/8" 1945 76 5/8" KS2095 82 1/2" 2145 84 1/2"	2220 87 3/8" standard model 2320 91 3/8" on request 2270 89 3/8" for KS
QS1695 663/4"	101 63

OUTER DIMENSIONS

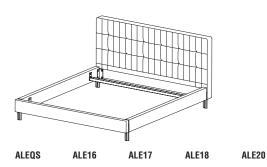
П	INNER DIMENSIONS		
ı	L1	P2	D
ı	Width	Length	Space for
11	600 63"	2010 79 1/8"	insertion of the slatted base
1	700 66 7/8"	standard model	65 2 1/2"
18	800 70 7/8"	2110 83 1/8" on request	85 3 3/8"
K	S1950 76 3/4"	2060 81 1/8"	105 4 1/8"
20	000 78 3/4"	for KS	
In	S1550 61"		

Depth of 2100 mm (82 3/4") (inner measurement) is also available by adding 10% more to the price on ALE16 - ALE17 - ALE18 - ALE20.

Slatted bases with electric movement cannot be used.

When ordering please specify feet finish.

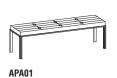
bed taking a single slatted base or 2 individual slatted bases

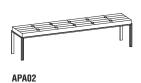


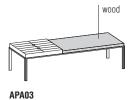
bench W 1400 D 400 H 420 W 55 1/8" D 15 3/4" H 16 1/2"

W 1800 D 400 H 420 W 70 7/8" D 15 3/4" H 16 1/2" W 1624 D 624 H 420 W 63 7/8" D 24 5/8" H 16 1/2"

ALEKS







DATASHEET

REGISTERED DESIGN

IV.2017